
Historic, Archive Document

Do not assume content reflects current scientific knowledge, policies, or practices.





WHOLESALE PRICE LIST for SEASON 1952-1953 MAY 1, 1952

Plant America!

TELEPHONE CYpress 3-8171MAIL P. O. BOX 343SAN JOSE 3CALIFORNIA

We are Members of ROSES, INCORPORATED ALL AMERICA ROSE SELECTIONS AMERICAN ASSOCIATION OF NURSERYMEN CALIFORNIA ASSOCIATION OF NURSERYMEN CENTRAL CALIFORNIA NURSERYMEN'S ASSOCIATION PENINSULA NURSERYMEN'S ASSOCIATION AMERICAN HORTICULTURAL SOCIETY CALIFORNIA HORTICULTURAL SOCIETY ROYAL HORTICULTURAL SOCIETY (OF ENGLAND)

Attention Please!

In past years our annual wholesale pricelist has been issued in the fall after heavy advance sales had been made during the summer months and many fine items were sold out. Now, in order to give all our customers an equal opportunity to obtain our material, particularly new, scarce, or difficult to propagate items, we issue this list at this time.

For special quantity rates on advance orders see under QUANTITIES — inside of back cover.

NEW ITEMS

In addition to our regular lines we are continually developing or introducing additional novelties and specialties. For the past 20 years we have doubtless imported the greatest assortment of new and rare woody plants brought into this country during that period, and at the same time have carried on a program of breeding various woody ornamentals, including Lilacs, Flowering Quinces and Flowering Fruit Trees, etc.

We are continuing both of these programs and new items will be offered as rapidly as stock becomes available. In order to call your attention to some of these that are now available we have "boxed in" many plants of special interest.

PINTO TAG

We take pride in being a "Pinto Tag" nursery, enabling us to ship into nearly all California Counties with no point of destination inspection required.

DESCRIPTIONS

Short descriptions have been included in this list for the benefit of customers who are not acquainted with our stock. Where further information may be desired it will be given promptly on request.

FOR TERMS, CONDITIONS, SHIPPING NOTICE, ETC., SEE INSIDE OF BACK COVER

W. B. CLARKE & CO.

is a corporation whose officers are

President

Walter B. Clarke Walter C. Borchers James F. Clarke Sec'y.-Treas.

Vice-Pres.

INDEX

CONIFERS					. 2
BROAD LEAVED EVERGREENS	5				. 8
FLOWERING FRUIT TREES					. 22
DECIDUOUS TREES					23-26
HARDINESS CHART					24-25
	•				. 30
ORIENTAL MAGNOLIAS .		•			. 34
					. 38
					. 41
					. 45
		•			. 47
WISTERIAS, TREE FORM .					. 47
ROSES		•	•		. 48

EXPLANATION OF HARDINESS RATINGS

As this list goes all over the U. S. A. and also abroad, we believe it a good idea to indicate hardiness. This has been done by giving after the name of each item a number in () indicating the one up to which it is considered hardy.

Our authority through Zone 7 is Rehder's Handbook. For Zones 8 to 10 we have been guided by Pacific Coast experience and have subdivided Zone 9 so that

(9) indicates probably safe to 20° (Sacramento and San Joaquin Valleys, etc.).

 $(9\frac{1}{2})$ indicates probably safe to 25° or 26° (San Francisco Bay Region, etc.).

(10) indicates will stand only very light frost.

To find the zone you are in refer to the map in center pages of this book, which we use by the courtesy of Arnold Arboretum and McGraw Hill Book Co.

We hope this will be helpful to nurserymen all over the country. Please understand that ratings show our honest opinion, but we disclaim all responsibility for their correctness.

ABBREVIATIONS

Letters A, B, C, D, E, etc., after variety names indicate the sizes available.

POT GROWN AND GALLON CAN STOCK

We find that many customers, especially those at a distance, prefer to have us remove soil and ship "bare roots" packed in moss. If you order any of this class of material please be sure to say whether you want it packed with or without soil on the roots.

We have enlarged our facilities for the production of quality gallon can stock and from now on we will be able to offer more high class ornamentals in gallon cans. We will continue growing 4 in. pot stock for field planting, and for shipping orders where weight is a factor. When available, we will also offer $2\frac{1}{2}$ and 3 in. pot stock as lining out material, but have none to offer this season.

LOCATION

Office and Sales Yard located on Oakland-San Jose Highway at Coyote Creek Bridge, about one mile north of San Jose City Limits. Other growing grounds are within a mile or two of the office. Visiting nurserymen are welcome at all times.

Conifers

Unless otherwise stated, all plants in this section will be balled at prices quoted.

WHITE FIR	10 100 ate rate @ @
0	
CEDRUS atlantica glauca (6) BLUE ATLAS CEDAR Store plants have 2 stats pen Specaras	Quryuick-
ly develop into beautiful full specimens. 3 to 4 ft3	·
deodara (7) DEODAR CEDAR Makes a large graceful specimen tree. F	oliage gray-
green. 5 to 6 ft	.25 4.00
4 to 5 ft 3 $3\frac{1}{2}$ to 4 ft 3 3 to $3\frac{1}{2}$ ft 3	.50 3.25
2 ¹ / ₂ to 3 ft 3 deodara repandens (7) SPREADING DEODAR CEDAR	.00 2.75
A very attractive weeping form of pictur	resque habit.
Should be staked 52 from few Sear A S 3 to $3\frac{1}{2}$ ft	.50 3.25 .25 3.00
CHAMAECYPARIS lawsoniana ellwoo ELLWOOD CYPRESS A moderate grower of columnar habit.	
very blue, fine and lacy. Grafted plants to be more vigorous and disease resistant	have proven
$3\frac{1}{2}$ to 4 ft	.00 2.75
2^{-1} to $2^{1}/_{2}$ ft 2 18 to 24 in 2	.25 2.00
egg can 2 gal.	
lawsoniana forsteckiana (5) (nev FORSTECK LAWSON CYPRESS	w)
Dwarf, globular form with dense Solarchlets 952 53 astarAcS	crowded
green moss. 4 in. pot	

CHAMAECYPARIS (continued) lawsoniana grandi (5)	10 rate @	100 rate @
gal.	Ac Slau 	.75

lawsoniana knowfeldensis (5)

KNOWFELD CYPRESS

Habit	gracefu	l, upright	and	arching.	Sage	green
foliage		10		U	U	0
	to 3	ft		2	.50	2.25
2 -	to $2\frac{1}{2}$	ft			.25	2.00
	2 Aug	ft			.00	1.75
gal.					.80	.75

lawsoniana minima (5)

DWARF LAWSON CYPRESS

Extremely dwarf and compact with dark green plumose foliage.

12 to 15 in 1.75	1.60
gal	1.25
4 in. pot 1.20	

lawsoniana minima aurea (5)

GOLDEN DWARF LAWSON CYPRESS Differs only from above in its golden foliage. 1.25 4 in. pot......**1.20** 1.10

lawsoniana nidiformis (5)

BIRDNEST CYPRESS

Branches semi-ascending a	ind drooping toward tips.
Natural growth wider than	n tall.
2 to $2\frac{1}{2}$ ft	2.25 2.00
	2.00 1.75
1 4	.80 .75
$1\frac{1}{2}$ to 2 ft	2.00 1.75

lawsoniana stewarti (5)

WINTERGOLDEN LAWSON CYPRESS

Growth slow, compact and erect. Remains as brilliantly golden in winter as in summer. 2 to $2\frac{1}{2}$ ft.....**2.25** 2.00

11/2	to 2	ft	2.00	1./5
gal.			.80	.75
0				

obtusa gracilis (3)

SLENDER HINOKI CYPRESS

Upright, gracefully branching	g habit. Slow	growing
and requires part shade.	1.35	1.25
gal	1.20	

CONIFERS

CONIFERS		
CHAMAECYPARIS (continued) obtusa gracilis aurea (3)	10 rate @	100 rate @
YELLOWTIP HINOKICYPBESS	ASC	DN
Differs only from above in its gold	1 10Hag	1.25
gal. 4 in. pot	1.20	1.10
pisifera aurea compacta nana (3 YELLOWDWARF SAWARA CYPR	ESS	
Extremely dwarf and compact. Golde	en acute f	foliage.
gal	1.35	1.25
4 in. pot	1.20	1.10
CRYPTOMERIA japonica nana (5)		
DWARF CRYPTOMERIA		
Slow growing globular habit. gal.		.75
0		
JUNIPERUS chinensis columnaris (4	Ð	
BLUE COLUMN JUNIPER Erect formal pyramidal habit. Folia	ige sligh	tlv sil-
very.	-	
4 to 5 ft		3.75
$\frac{31}{2}$ to 4 ft		3.25
3 to $3\frac{1}{2}$ ft $2\frac{1}{2}$ to 3 ft		3.00 2.50
MANEY JUNIPER Semi-erect, spreading bushy habit ish cast in the color of foliage. $2\frac{1}{2}$ to 3 ft 2 2 to $2\frac{1}{2}$ ft 2		blu- .50 .25
chinensis pfitzeriana (4) PFITZER JUNIPER Most popular spreading Juniper. horizontal, slightly drooping. gal.		grow .50
chinensis "San Jose" (4) SAN JOSE SPREADING JUNIPEI Found here as a sport of one of the Junipers. Color is about sage green, pleasing than Chinese Creeping Jur no variegation but has a mixture of juvenile foliage. After ten years te come very popular and is now ou in prostrate Junipers. 2 to $2\frac{1}{2}$ ft	the creep much m niper. Sh of adult st it has r best se	ows and be-

CONIFERS		
JUNIPERUS (continued) chinensis torulosa (4) TWISTED CHINESE JUNIPER	10 rate @	100 rate @
Growth gracefully fanshaped, uprig Dark green foliage.	tht and a	rchi ng .
$3\frac{1}{2}$ to 4 ft 3 to $3\frac{1}{2}$ ft $2\frac{1}{2}$ to 3 ft 2 to $2\frac{1}{2}$ ft gal 4 in. pot	3.00 2.75 2.50 .80	3.00 2.75 2.50 2.25 .75 .60
communis compressa (2) "DWARF IRISH JUNIPER"		
Dwarf, slender and erect with deep 4 in. pot	silvery f 1.20	oliage. 1.10
occidentalis glauca (7) SILVER SIERRA JUNIPER		
A fine silvery blue form of the Sierra slim and conical. $2\frac{1}{2}$ to 3 ft		Habit 3.00
sabina tamariscifolia (4) TAMARIX JUNIPER Southov, sprazize 53 deset tractive gray-green feathery foliage. gal.		At- .60
squamata meyeri (4) MEYER JUNIPER		
Irregular spreading habit. Foliage : 2 to $2\frac{1}{2}$ ft $1\frac{1}{2}$ to 2 ft	2.50	2.25
virginiana lebretoni (3) LEBRETON EASTERN REDCEDAR	2	
Growth erect and compact. One of tensely glaucous conifers known. 2 to 2 ¹ / ₂ ft	of the m	
LIBOCEDRUS chilensis (6?) CHILEAN INCENSE-CEDAR		

A sym	me	trical	pyramidal conifer.	Foliage soft	green.
2	to	21/2	ft	2.50	2.25
11/2	to	2	ft	2.25	2.00

		10 rate @	100 rate @
	IA glyptostroboid	es (4-5))
DAWN RED An almost	OWOOD extinct species four	nd recentl	v in
S China A	fast growing upright	nt, decidu	ious Reit-
wood.			
4 in. pot		1.35	1.25

CONIFERS

PICEA pungens (green) (2) COLORADO SPRUCE

À formal tree with close stiff branches. Color varies from light to dark green.

11/2	to 2	ft	2.25
		ft	

pungens moerheimi (2)

MOERHEIM BLUE SPRUCE

A deep blue form of Colorado Spruce. Son pot grafts SEA, SEA, SON.10

PINUS mugo mughus (2)

DWARF MUGHO PINE

Probably the dwarfest of all Pines. Grows about as wide as high.

patula (8?)

JELECC	TE PINE				
Long	drooping	needles.	Spreading,	rounded	head.
gal.				.80	.75

radiata (7)

MONTEREY PINE

Growth ra	apid, up	oright,	handsome	and	picture	esque.
3 to 31	/2 ft			2	.50	2.25
gal					.65	.60

SEQUOIA sempervirens (7)

REDWOOD

Tall, graceful native of California.	
egg can	
gal	.60

CONIFERS		
TAXUS baccata aurea (4)	10 rate	100 rate
GOLDEN ENGLISH YEW	@	@
A compact, erect and bushy form of	f Engli	sh Yew
with golden foliage.		
gal		.75
baccata fastigiata (6)		
IRISH YEW	C1	
Columnar habit, dark green foliage.	510w g	rowing.
$2\frac{1}{2}$ to 3 ft 2 to $2\frac{1}{2}$ ft	2 50	3.30
2 10 272 11		5.23
baccata fastigiata aurea (6)		
GOLDEN IRISH YEW		
4 in. pot (strong)	80	.75
i ini por (oriong)		
baccata Silver Green (6)		
SILVER GREEN SPREADING YEW		
A neat compact spreading form w	vith ric	h deep
green foliage with a slight silvery cast.		[
2 ¹ / ₂ to 3 ft	3.25	3.00
THUYA occidentalis pyramidalis (2)	
PYRAMIDAL EASTERN ARBORVI	ГАЕ	
Narrow pyramidal habit. Deep rich	green	foliage.
5 to 6 ft	4.00	3.75
4 to 5 ft	3.75	3.50
$3\frac{1}{2}$ to 4 ft 3 to $3\frac{1}{2}$ ft	3.25	3.00
$\frac{3}{11}$ to $\frac{31}{2}$ ft	3.00	2.75
$2\frac{1}{2}$ to 3 ft		
gal		.75
-		
orientalis aurea nana (5-6) BERCKMANS GOLDEN ARBORVIT	AE	
Dwarf, compact form of rich golden		
2 to $2^{1/2}$ ft	2 75	2.50
$1\frac{1}{2}$ to 2 ft	2 50	2.25
15 to 18 in	2.25	2.00
12 to 15 in		1.75
gal		.75
4 in. pot		.60
3 in. pot		.35
*		
orientalis minima glauca (5-6)		
orientans mining graded to-07		

Dwarf.				slightly	bluish	cast.
11/2	to	2	ft	 		2.00
		$1\frac{1}{2}$		 	2.00	

Please note our customary advance order discount offer under "QUANTITIES" on inside back cover.

Broad Leaved Evergreens

Unless otherwise stated, all plants in this section will be balled at prices quoted.

ABELIA floribunda (8) MEXICAN ABELIA; RED ABELIA Small shrub with glossy dark green ducing tubular rosy red flowers 1 ¹ / ₂ to		
Requires partial shade. gal	.55	.50
hyb. Edward Goucher (6) Similar to A. grandiflora but bearing stead of white flowers in great profusi		
the summer. gal. 4 in. pot		.50 .45

ARBUTUS unedo (7)

STRAWBERRY MADRONE

Large,	handsome	e shrub	with	dark	green	leaves.
Bears 1	ed strawbe	rry-like	fruits i	n wini	ter.	
3	to 4 ft.				2.50	2.25
2	to $2\frac{1}{2}$ ft.				2.00	1.75
					55	.50
0						

ARISTOTELIA racemosa (8?)

NEW ZEALAND WINEBERRY

An evergreen tree to 15 or 20 ft. Leaves about 5 inches long and deeply serrate, light green on surface and ruddy beneath. Small rose colored flowers are followed by dark red or nearly black berries in clusters.

.50

.45

AUCUBA japonica (male) (7)

JAPANESE AUCUBA

AUCUBA (continued)

japonica Croton (7) CROTONLEAF AUCUBA	10 rate @	100 rate @
S Grewth and babit similar to o golden variegation far surpasse a male form and can be used	es them.	This is
15 to 18 in 12 to 15 in	2.50	2.25 2.00

japonica fructo-albo (7)

Foliage profusely and brightly silver-vari	egated.
Fruit pale pinkish-buff. Requires shade.	-
gal	.60

japonica maculata (7)

GOLD DUST AUCUBA

.50

japonica nana (7)

DWARF AUCUBA

japonica salicifolia (7)

LANCELEAF AUCUBA

Leaves clear deep green, long and narrow. Bears heavy clusters of bright red berries.

15 to 18 in	2.25	2.00
12 to 15 in	2.00	1.75
gal	.65	.60

BERBERIS irwini (B. gracilis) (5)

IRWIN BARBERRY	50	deep
yellow. 4 in. pot	.55	.50

CALLIANDRA guildingi (7-8?)

TRINIDAD FLAME BUSH

	10 rate @	100 rate @
CALLISTEMON citrinus splende	ns (9)	
BRILLIANT BOTTLEBRUSH		
The most vividly colored red		
we have ever seen. Heavy blo	omer an	d of
compact habit.	60	.55
gal 4 in. pot	.55	.55
I M. Pot		
CAMELLIA japonica (7)		
JAPANESE CAMELLIA		
Aspasia (Emperor of Russia va	iriegate	d) red
and white; large peony form.	2.00	2.75
$2\frac{1}{2}$ to 3 ft		
chandleri elegans variegated;	rose, wh	ite and
pink; large anemone form. 2 to $2\frac{1}{2}$ ft	2.75	2.50
Lady Van Sittart; deep red, large, s		
3 to 4 ft	3.25	3.00
$2\frac{1}{2}$ to 3 ft	3.00	2.75
Mrs. Chas. Cobb; dark red; large	semi-do	uble to
loose peony form.	2.05	2.00
3 to 4 ft	3.25	3.00
CEANOTHUS gloriosus (8-9) POINTREYES CEANOTHUS		
A splendid prostrate form. Flower	s large, 1	profuse
and deep blue. Grows well and co		
like a mat.		-
gal.	65	.60
impressus (9)		
SANTA BARBARA CEANOTHUS Flowers are deep blue in extreme pr	ofusion	Tenally
grows wider than high.	orusion.	Usually
gal		.50
4 in. pot	50	.45
thyrsiflorus repens (7)		
CREEPING BLUEBLOSSOM	* * ****77	
One of our best and hardiest creep lacs." Flowers deep blue.	ping W	ild Li-
gal.	.65	.60
CHOISYA ternata (6-7)		
MEXICAN-ORANGE		
A compact free blooming shrub.	Attractive	green
foliage; flowers pure white and frag	rant.	
$2\frac{1}{2}$ to 3 ft 2 to $2\frac{1}{2}$ ft	2.50	2.25
$1\frac{1}{2}$ to 2 ft	2.00	2.00 1.85
1 to $1\frac{1}{2}$ ft	1.75	1.65
gal	65	.60
4 in. pot		.50

CISTUS Doris Hibberson (7?)	10 100 rate @ rate @
Handsome small sun-loving	Rockrose with gray-
green foliage and clear pink gal.	
4 in. pot	

CITRUS limon meyeri (8?)

MEYER CHINESE LEMON

Useful as well as ornamental. Makes a good rounded
shrub. Flowers and fruits freely even when very
young. Lemons are deep yellow and of good quality.
Our stock is clean and can be shipped anywhere.
1 ¹ / ₂ to 2 ft 2.25 2.00
1 to $1\frac{1}{2}$ ft 2.00 1.75
gal
4 in. pot

Eureka Lemon (8?)

Medium	sized	fruit,	with	few	seeds.	Ripens	almost	
continuo	usly th	nrough	out th	ne ye	ar.	Î		
gal	1	U		ď		.65	.60	

Rangpur Lime (91/2)

Foliage fruit.	like	Meyer	Lemon.	Large	orange	colored
						.55

CLETHRA arborea (9½)

COLEONEMA pulchrum (9)

PINK BREATH-OF-HEAVEN

Habit almost perfectly globular. Smot	hers i flower	s in Feb-
ruary and March. Foliage heath-like	e and	aromati-
cally fragrant.		
1 ¹ / ₂ to 2 ft	2.00	1.75

CORREA harrisi (9)

RED AUSTRALIAN CORREA Sinal shrub bearing - Subular Forders, Solla	red.
Blooms from about November thru March.	
thrive in sun or shade.	
gal 65	.60

BROAD	LEAVE	D EVER	GREENS

CORREA (continued)	10 rate @	1 00 rate @
neglecta (9) A neat, compact growing specie Schoular flowers are so ang stat midwinter even on very small p gal.	lants.	long, N ⁱⁿ .60
pulchella (8-9) PINK AUSTRALIAN CORREA Low growing shrub with dainty bel from about mid-October thru mid-A gal.	April.	flowers .50
COTONEASTER apiculata (4) CRANBERRY COTONEASTER Far superior to any of the other ing growers. The berries are gor of the Cotoneasters so far as w liant glossy red and plenty of grafted plants commence bearing as a rule. 2 to $2\frac{1}{2}$ ft. $1\frac{1}{2}$ to 2 ft. gal. 4 in. pot.	geous, la re know, f them. g the first 2.25 2.00 .65	rgest bril- Our
conspicua decora (7?) NECKLACE COTONEASTER Small, graceful shrub, almost pr an enormous crop of bright re along the slender arching branch 4 in. pot	ed berrie es.	Bears s all .50
CRINODENDRON dependens (8 WHITE LILYTREE An excellent small evergreen t growth; of good habit with gray- and bearing hanging white bell ers. Grows well in any good soil. gal.	tree of o -green fo -shaped :	liage
CYTISUS kewensis (6) KEW BROOM A slow growing, spreading form to Flowers profuse, pale sulphur yellow 4 in. pot	w.	height. .50
kewensis Standards (6) Very effective in standard form.	1 /0	1.50

DAPHNE dauphini (7)10 rateROYAL PURPLE DAPHNE@Loose and erect habit. Flower buds ar violet but open orchid purple and are profusely on slender branches from ear gust to late March! Will bloom in San SOlcd Dnd b9452di53ly os hACSat Daphne odora sometimes does not blo all. 12 to 15 in	borne Iy Au- Fran- Where bom at
odora alba (7-8)	
WHITE WINTER DAPHNE SCHESDIK gr952-53 wStEadSt 12 to 15 in	1.40
odora marginata (7-8) YELLOWEDGE WINTER DAPHNE	
Deep green leaves edged creamy white,	pink fra-
grant flowers in clusters. 15 to 18 in	5 1.60
12 to 15 in 1.5 0 gal	0 1.40 0 .75
odora Rose Queen (7-8) ROSE QUEEN WINTER DAPHNE A distinct form of very compact habit. Le green. Flowers are deep rose pink, larg heavy clusters. 15 to 18 in	eaves dark se and in 5 1.60 0 1.40
Somerset (5) Plant Pat. No. 315	
SOMERSET DAPHNE With us it is evergreen and of vigorou	e erect
growth. Bears deliciously fragrant f pink opening white and becoming ros	lowers,
before they drop. A spring blooming	variety.
Offered for sale West of Rockies only. 2 to $2^{1/2}$ ft 2.50	2.25
$1\frac{1}{2}$ to 2 ft 2.25 1 to $1\frac{1}{2}$ ft 2.00	1.75
gal	.85

DODONAEA, viscosa purpurea (8?) A rapid-growing New Zealand shrub with bronzy leaves turning purple in Winter.

.55 .50 gal. ...

BROAD LEAVED EVERGREENS	BROAD	LEAVED	EVER	GREENS
--------------------------------	-------	--------	------	--------

	1.5	
DRIMYS winteri (9)	10	100
WINTERSBARK DRIMYS	rate @	rate @
A slow growing tall shrub resemblin	ig an evei	green
Sanola Flog52m53-whycEiA	chutes,	about
$1\frac{1}{4}$ in. diameter, with Jasmine fragra		70
gal.		.75
ERIOBOTRYA deflexa (7?) (Photin		
A large shrub or small tree from beautiful bronze foliage in spring.	Formosa	with
gal.		.50
ESCALLONIA C. F. Ball (7)		
Medium sized shrub. Said to have the	largest fl	owers
and the brightest red color of the genu	ls.	
gal		.50
Gwendolyn Anley (7)	T7 11	
A new, low-growing compact variety. flowers flesh pink and in great profus	Foliage s	mall;
branches.	ion on ar	cning
gal	60	.55
organensis (7)		
Medium sized shrub. Flowers pink an		
gal.	55	.50
Wm. Watson (7)		
A new hybrid with small leaves and	l ruddy o	erise
flowers. Quite distinct. gal.	40	.55
0	00	.55
FATSEHEDERA lizei (7) FATSEHEDERA		
Semi-climbing shrub with large gloss	v leaves	simi.
lar to English Ivy.	, icures, i	511111
gal	.60	.55
FRAXINUS udhei (9)		
SHAMEL ASH		
Fast growing, tall slender tree with	long, gl	ossy,
pointed leaves. gal.	EE	50
S ⁴¹ ,	.55	.50

FREMONTIA (9)

FREMONTIA

A small native tree or large shrub requiring a	
dry location. Very showy large yellow flowers	
are borne profusely in late spring and summer.	
gal	
4 in. pot	

GENISTA aethnensis (8)

ETNA BROOM An erect shrub of good size. Golden yellow, flowers.	fragrant
gal	.55

ILEX - HOLLY

All are grafted and female. Due to climatic conditions we have given up production of field grown stock but shall continue offering young grafted plants. Uniform price for all types below.

10

rate

a

100

rate

0

altaclarensis wilsoni (7)

A broad, spiny leaved Holly bearing large red berries.

aquifolium Chambers (5)

ENGLISH HOLLY

The handsomest form of English Holly we know. Growth symmetrical and compact; foliage of medium size and prickly margined. Bears a most profuse crop of well placed berries.

aquifolium Golden Beauty (5)

The golden variegation is very pronounced.

aquifolium Golden Variegated (5)

Leaves are very prickly and wavy and heavily blotched golden yellow.

aquifolium pendula (5)

WEEPING ENGLISH HOLLY

Makes a large shrub, wider than tall. Habit is partially weeping.

aquifolium Van Tol (5)

Has heavy dark green leaves, only slightly prickly. Bears large bright red berries in profusion. Self-fertile.

cornuta burfordi (7)

BURFORD HOLLY

Berries in extreme profusion, large, bright red. Grows and bears well in hot areas.

ILEX

aquifolium (male - pollinizer) (5)

JASMINUM magnificum (7?)

Can be grown as a vine or shrub. Flowers windmilllike, white, and fragrant.

BROAD LEAVED EVERGREE	NS	
JASMINUM (continued)	10 rate @	100 rate @
parkeri (7) PARKER JASMINE S Atainty mihiotor strug of Som habit. Flowers bright yellow i Fine for rock gardens. gal.	n profu	sion.
LEPTOSPERMUM Ruby Glow (91/2) Rich deep red. Very double and ver gal.	y attracti	ve. .55
LEUCADENDRON argenteum (1 SILVER TREE The famous Silver Tree of the C Schopen Bark, branches and espec are intensely sulvery Staitable for climates. 4 in. pot	ape of G ially fol	ood iage .65
LOROPETALUM chinense (7) FRINGEFLOWER A slow growing, shade loving shr blooming freely while still small. white flowers have strap-shaped Witch-Hazel and appear in late early spring. gal.	The grace petals	eful like
MAGNOLIA grandiflora (7) SOUTHERN MAGNOLIA A handsome tree with large glossy The huge creamy-white fragrant flo 8 inches in diameter. egg can	wers are 2.25	up to 2.00
gal. grandiflora St. Mary (7) ST. MARY MAGNOLIA Demand has for years been far supply. Flowers are very large bloom when young. gal. grafted	in excess and pla .35 1	.60 of ants .25 .10

MICHELIA fuscata (9½) 10 100 BANANASHRUB @ @
Difficult to propagate and always scarce. It is of very slow growth and does not like full sun. Bears small Magnolia-like flowers which are yellow marked ruddy brown, having a strong but very agreeable banana-like fra- grance.
gal
 VERIUM oleander (9) OLEANDER Our stock is clean, free from disease and can be shipped anywhere. to 4 ft. to 3 ft. to 3 ft. to 1.75 gal. to 3 ft. to 4 ft. to 1.75 gal. to 3 ft. to 3 ft. to 3 ft. to 3 ft. to 1.75 gal. to 3 ft. to 1.75 gal. to 3 ft. to 1.75 gal. to 3 ft. to 4 ft. to 3 ft. to 4 ft. to 4 ft. to 3 ft. to 4 ft. to 3 ft. to 4 ft. <l< th=""></l<>
Grown in tree form for ornamental purposes. Propa- gated from one of the best fruiting varieties.
6 to 8 ft
A large shrub or small tree producing masses of small but deliciously fragrant orange-colored flowers in fall and winter. 2 to $2\frac{1}{2}$ ft 2.25 2.00
delavayi (7-8) DELAVAY OSMANTHUS
A very popular shrub that "has everything," —compact habit, arching branches, small at- tractive foliage and in the spring has possibly the richest scented white flowers of any in this genus. 1 to $1\frac{1}{2}$ ft 2.00 1.75

1 to $1\frac{1}{2}$ ft 2.00	1.75
	.60
4 in. pot	.50

BROAD LEAVED EVERGREENS

OSMANTHUS (continued)	10 rate @	100 rate @
ilicifolius (6) Holly Osmanthus		
Bush of slow compact growth with	foliare	similar
to English Holly. Flowers in fall, p	ire whit	e. Verv
attractive.		
gal	60	.55

San Jose hybrid (8)

SAN JOSE ÓSMANTHUS

PHOTINIA arbutifolia (8-9)

CHRISTMAS BERRY; TOYON

Large native shrub well known for its handsome foliage and brilliantly colored red berries borne in huge clusters about Christmas time.

gal.			.65	.60
4 ii	n.	pot	.55	.50

serrulata nova (7)

CHINESE TOYON

A very attractive vigorous shrub with large dark green foliage with wavy serrated margins. The new growth is intensely copper colored. Bears large clusters of white flowers followed by red berries.

3	to	4	ft		2.50
2	to	$2\frac{1}{2}$	ft	2.25	2.00
$1\frac{1}{2}$	to	2	ft	2.00	1.75
gal.	••••			60	.55

serrulata nova lineata (7)

REDTWIG CHINESE TOYON

A very attractive sport of the above. New foliage is very light bronze and matured leaves are dark green marked white along midrib. Bark on new growth is a vivid bright red.

2	to	$2\frac{1}{2}$	ft 2.50	2.25
$1\frac{1}{2}$	to	2	ft 2.25	2.00
			ft 2.00	1.75
			.65	.60

PITTOSPORUM tobira (8)

TOBIRA PITTOSPORUM

Foliage dark green and glossy. Flowers creamywhite, fragrant.

gai		.50	.45	
-----	--	-----	-----	--

Г

PYRACANTHA hyb. San Jose (7)SAN JOSE FIRETHORN10raterateraterate
Bears the largest berries we have seen on a pyracantha (up to $\frac{5}{8}$ in. wide) in enormous clusters that are well placed. Color is nearly red with a slight orange tone.
gal
QUERCUS suber (7?) CORK OAK Shotean iful an 52 ic 53 sque SEA Solon the Mediterranean. Makes a grand specimen. gal. .65
RAPHIOLEPIS indica rosea (7) PINK INDIA RAPHIOLEPIS
A slow growing shrub of good habit. Heavy dark green foliage assuming bronzy winter tints. Flowers are soft pink in the spring fol- lowed by blue berries. Grafted plants. 2 to 21/2 triangleft ft. wide
indica rubra (7) Pat. applied for COATES CRIMSON RAPHIOLEPIS
New Introduction!We expect this variety to become even more popular than R. indica rosea.It is slow growing, compact, about as wide as tall, and is ideal for base planting and where a low growing, permanent evergreen flowering shrub is desired.The flowers are borne in numerous clusters, light to fairly deep crimson, and even on small pot plants.All stock offered is grafted and will come true to color and habit.1 to $1\frac{1}{2}$ ft. wide2.852.6510 to 12 in. wide

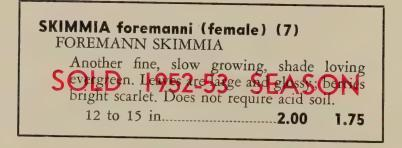
BROAD LEAVED EVERGREENS		
ROMNEYA coulteri (5) MATILIJA POPPY	10 rate	100 rate @
A large native shrub with blue-green duces huge snow white "crepe paper" masses of golden stamens in the center.	flowers	Pro- with
gal. 4 in. pot		.50 .45
trichocalyx White Cloud (5) An improvement over R. coulteri with and folgage 952-53 SEA gal.	larger f SON .65	-woll .60
SARCOCOCCA hookeri humilis (7)	

ruscifolia (7)

FRAGRANT SARCOCOCCA

Handsome and desirable for part or full shade. Foliage glossy; flowers white, small and fragrant. Berries deep purplish red.

gal			.65	.60
4 i	in.	pot	.55	.50



TRACHELOSPERMUM jasminoides (8-9) (Rhynchospermum jasminoides)

STAR JASMINE

These field grown bushy plants can be used as ground cover or staked and grown as a flowering shrub. Thrive equally well in sun, shade or part shade. (See under Climbers also).

BROAD LEAVED EVERGREENS				
		een foliage ers in large l and open- 25 2.00 60 .55		
	chenaulti (5) CHENAULT VIBURNUM Similar to V. burkwoodi but with eve flower-heads and finer foliage. gal			
-	cinnamomifolium (8) CINNAMON VIBURNUM Similar to V. davidi, with larger, ha foliage. Much faster growing, making large shrub. gal	g a fairly		
	davidi (7) DAVID VIBURNUM A low, spreading compact shrub. Leav ery, large and very attractive. Bloo S Osel Din spot 2 http://www.shade. gal	ms pro-		

Please note our customary advance order discount offer under "QUANTITIES" on inside back cover.



Flowering Fruit Trees

All plants in this section will be dug "bare roots." Grading is by caliper and approximate height.

FLOWERING CHERRIES (5) Upright growing.

Uniform prices for all varieties below.

5 to 6 ft. 4 to 5 ft. 160 1.50 SOLDt. 1952-53 SEAL 0 N.30

Akebono (Daybreak), single pink. Shirotae (Mt. Fuji), double white. Yae-Kanzan, large very double rose pink.

Weeping forms.

Sol 10m, hegy 2015 after EA 300 N2.75 Double Pink Weeping (5) Single Pink Weeping (5)

FLOWERING PEACHES (4)

Un	ife	orm	prices	for	all	varieties	below.	
	-	<i>c</i>						

-		~	It		.90
4	to	6	ft	.80	.75
			ft		.65

Double White
Early Double Pink
Early Double Red
Helen Borchers, large double pink
Late Double Red
Peppermint Stick, double variegated

FLOWERING PLUMS

Uniform prices for all varieties below.

6	to	8	ft'	1.00	.90
		~	ft	.80	.75
3	to	4	ft	.70	.65

blireiana (5), double pink, purple leaves.

Hollywood (5), white flowers in profusion; edible fruit. Leaves green above, red beneath.

pissardi (3), flowers single white; purple leaves.

Thundercloud, (4), flowers single white; deepest purple leaves known in plums holding their color until they fall.

Deciduous Trees

Unless otherwise stated, all plants in this section will be dug "bare roots."

ACER dasycarpum (3) SILVER MAPLE	10 rate @	100 rate @
A beautiful fast growing shade tree	Foliage	large
and deeply lobed. Silvery on undersic	le.	
14 to 16 ft		3.00
12 to 14 ft	2.75	2.50
10 to 12 ft	2.00	1.75
8 to 10 ft	1.75	1.60
6 to 8 ft	1.50	1.40

platanoides schwedleri (3)

SCHWEDLER PURPLE MAPLE

Young foliage is deepest purple, later becoming bronzy purple.

6	to	8	ft 1.75	1.60
5	to	6	ft 1.50	1.40

AESCULUS carnea brioti (3)

RUBY HORSECHESTNUT

This variety in bloom is a glorious sight! The color is genuinely bright scarlet and our grafted trees start blooming when only 5 or 6 feet tall.

5	to	6	ft 4.00	3.75	
4	to	5	ft 3.75	5 3.50	
3	to	4	ft 3.50	3.25	

BETULA alba (2)

EUROPEAN WHITE BIRCH

Grown from our own seed of true type European White Birch.

12 to 14	ft	2.75	2.50
10 to 12	ft	2.50	2.25
8 to 10	ft	2.00	1.75
6 to 8	ft	1.50	1.40
Chumas	A In any lies		1.25

alba Cut Leaf Weeping (2)

Trunk grows erect and primary branches ascending, but secondary branches droop pleasingly. Bark snow white winter and summer.

6 to 7	ft 1.75	1.60
5 to 6	ft 1.50	1.40
4 to 5	ft 1.20	1.10



HOW TO USE THIS MAP

From it determine what zone you are in. Every item carrying your zone number **or a smaller number** should be hardy with you. If you want to gamble on those rated **one zone greater**, there is at least a chance for success but two zones greater will probably be hopeless.

For full explanation of the entire system see Page 1.

BETULA (continued) alba fastigiata (2) PYRAMIDAL WHITE BIRCH	10 rate @	100 rate @
A variety of European White Birch in a narrow columnar form similar		
Poplar. 5 to 6 ft 4 to 5 ft		1.40 1.10
alba Young's Weeping (2) In this form all branches droop from very pleasingly irregular manner. Mus make an erect trunk of desired height.		
6 to 7 ft 5 to 6 ft 4 to 5 ft	1.50	1.60 1.40 1.10
CERCIDIPHYLLUM japonicum (4) KADSURA TREE Large tree of particular character a tion. Its beauty lies in its leaf bu break in spring, exposing new folia liant red; in its clean heart-shaped I green above, salmon below; and its coloring of bright yellow, reddish j bronze.	ds as t ge of b eaves de s autum	hey oril- eep nal
gal	5.	.60

CRATAEGUS - HAWTHORN SPECIAL LIST

Autumn Glory (5)

A hybrid between the large fruited Mexican Thorn and the English Hawthorn. The result is a tree of vigorous erect growth with grayish bark and dark green leathery leaves formed like those of its English parent. The flowers are white, followed by a remarkable profusion of large, glossy, brilliant red berries early in fall, all along the branches.

8 to 10	It. branched	2.00
6 to 8	ft. branched	1.85
5 to 6	ft. branched1.75	1.60

cordata (4)

WASHINGTON THORN

One of our handsomest small trees. Leaves deep glossy green assuming beautiful red and yellow tints late in the fall. Flowers are white followed by large clusters of glossy red berries.

8 to 10) ft. 2 yr		2.00
6 to 8	ft. 2 yr	2.00	1.85
5 to 6	ft. whips	1.50	1.40
	ft. whips	1.20	1.10

CRATAEGUS (continued)	10 rat @	
Golden Giant (C. pubesce A selected form of Mexicar ing enormous golden yello	n Hawthor	
nearly evergreen. 6 to 8 ft 5 to 6 ft	2.00	1.85 1.60

GENERAL LIST

carrierei (4)

CARRIERE HAWTHORN

Large red berries, borne in profusion in clusters all over the tree. Growth erect and not wide spreading.

8 to 10	ft 2.00	1.75
6 to 8	ft1.75	1.60
5 to 6	ft 1.50	1.40

oxyacantha Double Pink (4)

DOUBLE PINK HAWTHORN

This is really pink and not to be confused with C. Double Red or C. Double White.

8 to 10	ft. branched		1.75
6 to 8	ft. branched	1.75	1.60
5 to 6	ft	1.50	1.40

oxyacantha Double White (4)

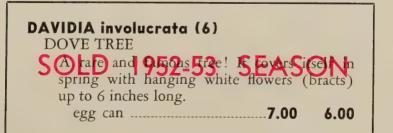
DOUBLE WHITE HAWTHORN

8	to	10	ft.	branched 2.00	1.75
6	to	8	ft.	branched1.75	1.60
5	to	6	ft		1.40

oxyacantha pauli (4)

PAUL'S DOUBLE SCARLET HAWTHORN

10	to	12	ft.	branched 2.25	2.00
8	to	10	ft.	branched 2.00	1.75
6	to	8	ft.	branched 1.75	1.60
5	to	6	ft		1.40



FAGUS sylvatica purpurea (4)10100PURPLE EUROPEAN BEECH@@A form with very dark purple leaves and of compact habit.1.351.25
sylvatica purpurea pendula (4) WEEPING PURPLE EUROPEAN BEECH SOry atraction of the providence of the second 4 in. pot grafted 1.65 1.50

FRAXINUS velutina glabra (7)

MODESTO ASH

A very fine shade and street tree of vigorous growth and glossy green foliage. Particularly popular in dry, hot regions.

8	to	10	ft1	.45	1.35
			ft1		
			ft		

LABURNUM vossi (5)

LONGCLUSTER GOLDENCHAIN

Small tree of rapid growth. Leaves clover-shaped. Flowers fragrant and deep yellow, in long drooping racemes, suggestive of yellow Wisteria borne on a tree.

6	to	7	ft 1.75	1.60
5	to	6	ft 1.50	1.40
4	to	5	ft	1.20
3	to	4	ft1.00	.90

LIQUIDAMBAR styraciflua (4)

AMERICAN SWEETGUM

Leaves maple-like, known for their vi Soong Make 95 ZearBful Sympact	vid autur	nnal 2 of
gal.	.65	.60

LIRIODENDRON tulipifera (4)

TULIPTREE

A stately tree of moderate growth. Large rich green foliage. Flowers tulip - shaped, greenish - yellow marked with orange inside.

PISTACIA chinensis (7)

CHINESE PISTACHE

Grows rapidly, has large pinnate leaves and is a beautiful sight when the leaves turn vivid crimson in fall.

10	100
rate	rate
@	(a)

PLATANUS orientalis (5)

ORIENTAL PLANE: EUROPEAN SYCAMORE Well-known large and handsome street and shade tree. Leaves large, dense and bright green.

All our stock grown by cuttings taken from our selected blight resistant trees.

10	to	12	ft 2.00	1.85
8	to	10	ft 1.75	1.60
			ft 1.50	1.40

racemosa (7)

CALIFORNIA SYCAMORE

Esteemed	for its	irregular	and	picturesque	habit of
growth.		Ū.		1 1	
8 to 10) ft	******			2.00
6 to 8	ft			2 00	1 75

ROBINIA hybrida Monument (5)

MONUMENT LOCUST

Erect greater large, so	owing tree, to 10 or ft lavender pink.	12 feet.	Flowers
	ft	1.85	1.85 1.70 1.50

pseudacacia decaisneana (3)

PINK LOCUST

Large tree with pink colored flowers. Drought and heat resistant.

12	to	14	ft 3.00	2.75
10	to	12	ft 2.50	2.25
8	to	10	ft 2.00	1.75
6	to	8	ft1.75	1.60
5	to	6	ft 1.50	1.40

ULMUS pumila (4) SIBERIAN ELM

A fine shade and street tree recommended for arid regions. Fast growing.

10	to	12	ft 1.65	1.50
8	to	10	ft 1.35	1.25
6	to	8	ft 1.20	1.10
5	to	6	ft 1.00	.90

Please note our customary advance order discount offer under "QUANTITIES" on inside back cover.

Lilacs

SYRINGA vulgaris (3)

We fully believe that our active propagating list embraces the most up-to-date collection of lilacs offered to the trade in this country.

It seems absurd to see so many ancient varieties still being listed. They were all good when originated 75 or 100 years ago but there has been plenty of progress in the meantime, particularly in the size of the individual flowers or "florets" as they are sometimes called and also in a wider range of color tones. If your collection is not really up-to-date why not do something about it?

(Lilacs must be ordered in multiples of 5 of each variety as they are bundled that way when dug).

NOVELTIES

				11 rat @	0	100 rate @
В	3	to	4	ft 2.0	0	1.85
С	2	to	3	ft1.7	'5	1.60
D	$1\frac{1}{2}$	to	2	ft 1.4	0	1.30
E	1	to	$1\frac{1}{2}$	ft	0	1.00

Letters after varieties indicate sizes available.

CLARKE'S GIANT, BCDE, Plant Pat. No. 754

The flowers are **single**, soft gentian blue of enormous size, $1\frac{1}{4}$ to $1\frac{1}{2}$ inches across, borne in huge clusters of unusual pyramidal form, up to 12 in. or better and 7 to 8 in. wide at base. Flower clusters are carried well above the large foliage. Fragrance leaves nothing to be desired. East of Rockies this is obtainable from Wayside Gardens, Mentor, Ohio.

ESTHER STALEY, CDE; Plant Pat. No. 768.

Fills all the requirements of a good single pink lilac. Opening buds are red; flowers, large **single**, and pure pink without the usual lavender tinge. Clusters are of good size and produced freely in midseason; growth very vigorous. East of the Rockies this is obtainable thru Wayside Gardens, Mentor, Ohio.

PINK SPRAY, CDE; Plant Pat. No. 831.

A delightful **single** pink variety which is earlier than Esther Staley and a somewhat softer pink, contrasting well with the dark rosy mauve buds. The flowers have a daintiness and charm which is hard to describe and is enhanced by the stamens showing prettily. Cut flowers last unusually well.

PURPLE GLORY, CDE; Plant Pat. No. 946.

Long pyramidal clusters. Flowers single, 1 to $1\frac{1}{2}$ inches wide, dark ruddy purple. Mid-late.

PURPLE HEART, BCDE, Plant Pat. No. 832

This very early variety has purplish black buds opening to deep purple, **single**, very large flowers attaining between $1\frac{1}{4}$ to $1\frac{1}{2}$ inches in width, borne in large clusters. Preferred by many to Marceau which is high praise indeed.

SPLENDOR, CDE; Plant Pat. No. 837.

The dark ruddy purple buds open to purplish blue, moderately large **double** flowers in clusters of good size. Blooming time is from mid-season to late as it flowers over an unusually long period. The flowers are definitely not crowded together in the cluster, avoiding a trait that completely spoils so many otherwise good doubles. The bronzy hue of the new growth is another uncommon character.

SUNSET, CDE; Plant Pat. No. 937.

A striking late **double** that is unusual in several respects. Buds are deep mauve carmine; the fully double flowers with numerous long "petals" are large, over an inch wide and ruddy purple. Comes nearer to a real "double red" than anything else we have ever seen. In our opinion this surpasses Mrs. Edward Harding.

SWEETHEART, CDE, Pat. Appl. For. (Offered for the first time this season)

The very striking and unique contrast between the color of the buds and open flowers makes this a most desirable variety. The buds are deep ruddy mauve. The open flowers are medium large, **double**, palest possible lavender, appearing almost white. Clusters are of medium size, borne in mid-season.

	MME. CHAS. SOUCHET 10 100 rate @ rate @
1	One of Lemoine's Latest Introductions!
	We quote his description verbatim.
	"This beautiful novelty will create a great
	sensation among Lilac lovers. Very large and
1	regular single flowers of the purest sky blue
1	with enormous panicles. This variety is very
I	floriferous and even blooms on young plants."
	2 to 3 ft 2.25 2.00
I	$1\frac{1}{2}$ to 2 ft 2.00 1.75
	1 to $1\frac{1}{2}$ ft 1.75 1.50
L	

SELECTED LIST

European and our non-patented varieties

В	3	to	4	ft1	.40	1.25
				ft1		1.10
				ft1		.90
				ft		
Let	tore	ft.		states to be a second		1.4

Letters after varieties indicate sizes available.

ALICE EASTWOOD, CDE; double, mauve pink. AMI SCHOTT, CDE; double, deep blue. BLUE HYACINTH, CDE; single, blue. BOUNTIFUL, BCDE; single, rosy mauve. CAPT. PERRAULT, CDE; double, pink. CORA BRANDT, CDE; double, white. DECAISNE, CDE; single, blue. DE MIRIBEL, CDE; single, violet. ELLEN WILLMOTT, CDE; double, white. FIRMAMENT, CDE; single, sky blue. GISMONDA, CDE; double, reddish purple. HENRI MARTIN, CDE; double, pinkish lilac. JAN VAN TOL, CDE; single, white. JEANNE D'ARC, BCDE; double, white. KATE SESSIONS, CDE; single, mauve purple. KATHERINE HAVEMEYER, CDE; double, purplish mauve. KATHERINE JONES, CDE; single, rosy purple.

LILACS

LUCIE BALTET, CDE; single, chamois and pink.

MARCEAU, BCDE; single, deep violet purple.

MARECHAL FOCH, CDE; single, carmine pink.

- **MAXIMOWICZ** (Maxie), BCDE; **double**, violet heliotrope.
- MME. ANTOINE BUCHNER, CDE; double, soft mauve pink.
- MME. F. MOREL, CDE; single, rosy lilac.
- MONUMENT, CDE; single, white.
- MRS. EDWARD HARDING, CDE; double, "called red."
- MRS. W. E. MARSHALL, CDE; single, dark purple.

PAUL THIRION, CDE; double, claret rose.

PEARL, CDE; single, white.

- PRES. LINCOLN, CDE; single, blue.
- **PRODIGE**, CDE; single, deep purple.
- PROF. E. H. WILSON, CDE; double, white.

SUMMER SKIES, CDE; single, sky blue.

VESTALE, BCDE; single, white.

VIOLETTA, CDE; double, violet.

- VOLCAN, CDE; single, ruby purple.
- WHITE HYACINTH, CDE; single, white.

Please note our customary advance order discount offer under "QUANTITIES" on inside back cover.

Oriental Magnolias

We grow what is probably the most complete collection of deciduous Magnolias in this country. During the war years seed for suitable grafting stocks was practically unobtainable. We are rapidly catching up and now take great pride and pleasure in offering this fine list.

All plants are grafted and will be balled at prices quoted.

SPECIAL VARIETIES

MAGNOLIA campbelli (8) 10 100 rate
CAMPBELL MAGNOLIA ^{rate} ^{rate}
(includes the form ''mollicomata'')
This grand Magnolia from the foothills of the
Himalayas has been celebrated in horticultural
literature for many decades, but owing to dif-
ficulty of propagation there have been only a
few trees in the U.S.A. and none of these
had been known to flower until the specimen
in Golden Gate Park, San Francisco, first
bloomed in the spring of 1940. The flowers
are rosy pink and are said to range anywhere
from 8 to 14 inches wide. It prefers cool, moist
conditions and here anyway does not like the
full sun when young. We are now producing
this wonderful Magnolia in fairly good num-
bers and all our stock traces back to the tree
mentioned above. Grafting should hasten
blooming and in fact flowers have already
been reported on some of our early propaga- tion.
4 to 5 ft
$\begin{array}{cccccccccccccccccccccccccccccccccccc$
$2\frac{1}{2}$ to 3 ft 6.50 6.00 2 to $2\frac{1}{2}$ ft 5.50 5.00
2 to $2\frac{1}{2}$ ft 5.50 5.00

dawsoniana (7) DAWSON MAGNOLIA

7.00

5 to 6 ft.....**7.50**

ORIENTAL MAGNOLIAS

MAGNOLIAS (continued)	10 rate @	100 rate @
liliflora nigra (5) This is a very rare and striking are pansy black. Open flowers ar dark outside and dark velvety p S Elowers ard Grage and Brodusce young plants. Do not confuse with the common purple Lily Magnolia 4 to 5 ft	e almos ourple in resvev h M. Ill a. 5.50 5.00	t that nside. en on
sargentiana robusta (7) SARGENT MAGNOLIA An outstanding variety. Flowers a a beautiful blend of pink and wh 5 to 6 ft	nite. 7.50 6.50	e and 7.00 6.00 5.00
sinensis (7) CHINESE MAGNOLIA A lovely variety bearing pendulous pure white flowers with showy by stamens. 4 to 5 ft	6.50	shaped crimson 6.00 5.00 4.00
 thompsoniana (6) THOMPSON MAGNOLIA Large shrub or small tree. The assume a fine bronzy yellow au The flowers are creamy-white rich ond borne freed over a long period ing in May. 2 to 2¹/₂ ft	tumnal hly frag domh	tint.
 veitchi (7) VEITCH MAGNOLIA A magnificent hybrid of M. denuclibelli. Very vigorous and quickly large tree bearing a profusion of flowers of great size. 5 to 6 ft	7 makir f rosy 50 50 50 50	ng a

ORIENTAL MAGNOLIAS

MAGNOLIAS (continued)	10	100
wilsoni (5)	rate @	rate @
WILSON MAGNOLIA		
Could be described as a glorified M.	parviflora	a hav-
ing very much larger snow white dr	ooping fl	owers
with crimson column arising in cente	r. Fragra	nce is
intense and delightful. Flowers are		
having as many as 8 or more petals	together	with
3 "tepals" (petaloid sepals).		
5 to 6 ft	.7.50	7.00

STELLATA VARIETIES

MAGNOLIA stellata (5)

stellata rosea (5)

PINK STAR MAGNOLIA

A pink form with a more vigorous upright habit. The flowers are larger, heavier petaled and are borne in great profusion, even on young plants.

2	to	$2\frac{1}{2}$	rt 4.00	3.50
$1\frac{1}{2}$	to	2	ft 3.50	3.00

stellata Waterlily (5)

A more compact pyramidal form of M. stellata. Flowers opening pure white and having more petals with greater substance.

$1\frac{1}{2}$ to 2 ft 3.	50) 3	3.0	0	
----------------------------------	----	-----	-----	---	--

GENERAL LIST (5)

Х	5	to	6	ft	6.00	5.50
Α	4	to	5	ft		4.50
B	3	to	4	ft	4.00	3.50
С	21/2	to	3	ft		3.00
D	2	to	21/2	ft		2.50

Letters after varieties indicate sizes available.

MAGNOLIA liliflora, BC

LILY MAGNOLIA

Growth shrubby and erect. Flowers deep purple outside.

soulangeana Alexandrina, BC

ALEXANDER MAGNOLIA

Large cup-shaped flowers, deep rose right to the tips, white inside; early.

MAGNOLIAS (continued)

soulangeana amabilis (M. alba superba)

XABC. Flowers are somewhat purplish at first becoming nearly but not entirely white when full open.

soulangeana Burgundy, AB

An unidentified but very pleasing and distinct form. The flowers are much larger than type, well rounded, purple about half way up on the outside of the petals.

soulangeana Brozzoni, XAC

A very fine variety bearing huge flowers (up to 10 in.) when fully open, white slightly flushed at base.

soulangeana lennei, XABC

LENNE MAGNOLIA Bears enormous balloon-shaped, very deep ruddy purple flowers. One of the latest to bloom.

soulangeana lennei alba, BC (new) WHITE LENNE MAGNOLIA

Flowers large, pure white, cup-shaped. Habit of plant similar to M. lennei. A welcome addition to white flowered Magnolia soulangeana types.

soulangeana rustica, XABC

PURPLE MAGNOLIA

Large, rounded flowers deep ruddy purple to tips. A very vigorous grower.

soulangeana San Jose, AB

Comes into bloom very early and is certainly the largest of the light colored soulangeana forms. Flowers white lightly flushed pink. General effect is pink.

soulangeana verbanica, B

Very large flowers fully colored light purplish-pink. Unopened buds long, slender and pointed.

Please note our customary advance order discount offer under "QUANTITIES" on inside back cover.

Flowering Quinces

Chaenomeles (Cydonia)

C. cathayensis and its hybrids (6) All others (4)

Our 18 years work in breeding better forms of Flowering Quince has been recognized by both California Horticultural Society and Royal Horticultural Society (of England) by their Awards of Merit. With two or three exceptions every variety we now offer was originated by us.

N. B.—Cathayensis Hybrids are rated (6) for hardiness so not recommended for Zone 5 and colder. All others should be safe wherever any Flowering Quince thrive.

	10	100
	rate @	rate @
	<u>a</u>	<i>W</i>
2		

NOVELTIES

B 3 to 4 ft	2.00	1.75
C 2 to 3 ft	1.50	1.40
D $1\frac{1}{2}$ to 2 ft	1.25	1.10
Letters after varieties indicate		

AFTERGLOW, CD. Plant Pat. No. 847

Lagenaria type. Flowers are large, **double** and at first snow white gradually becoming soft rose as the blossoms age. Leaves are dark green, long and slender. Growth is vigorous.

CHARMING, BCD

Superba type. Long, unbranched, thornless shoots bear a profusion of soft shell-pink flowers deepening toward the ends of the petals. An orderly shrub attaining a height of about 6 ft. East of the Rockies it is obtainable thru Wayside Gardens, Mentor, O.

CORAL BEAUTY, BCD

A superba type of spreading growth likely to be wider than tall ultimately. Free blooming; late. This variety was selected particularly for its charming "pastel" coloring. The flowers, some of which are semi-double, are rosy coral, lighter at center. The petals are frilled at edges, adding to its beauty. We consider this one of our very best varieties. East of the Rockies obtainable thru Wayside Gardens, Mento, Ohio.

MINERVA, CD

A "miniature" Cathayensis Hybrid of low but erect growth. Flowers are enormous, deep but vivid rose red.

MT. SHASTA, CD

Lagenaria hybrid. Buds are lightly tinted lavender rose but open white except for faint pinkish lavender at tips. Flowers are unusually large with overlapping petals and borne in utmost profusion. Growth moderate.

RED RUFFLES, BCD Plant Pat. No. 941

A Lagenaria type of medium strong, erect, growth almost thornless. The flower petals are so large they overlap, producing an attractive ruffled effect — something entirely new in Flowering Quinces. The color is a dazzling brilliant red. We believe this to be the best red to date.

ROSY MORN, BCD

A Superba type but may have some Cathayensis "blood." Medium height and bushy habit. Flowers are very large, over 2 in. broad and borne profusely. The color is decidedly out of the ordinary, a very soft carmine to Porcelain Rose. The showiest of the early varieties but also produces a very late crop giving it a remarkably long flowering season.

ROXANA FOSTER, CD

A Superba type of slow and orderly growth, branching freely. The color is deep shell pink in center, deepening to carmine rose at tips. The flowers are borne in remarkable profusion in mid-season. Available in Texas thru The Foster Nurseries, Houston, Texas.

TEXAS SCARLET, CD

This variety belongs to the Superba group, is of low and bushy habit and practically thornless. The flowers are very large, over 2 in. broad and borne in great profusion over a very long period. Color is a beautiful watermelon red. Available in Texas thru The Foster Nurseries, Houston, Texas.

SELECTED LIST	10 rate @·	100 rate @
B 3 to 4 ft	1.50	1.40
C 2 to 3 ft	1.20	1.10
D $1\frac{1}{2}$ to 2 ft	1.00	.90
Letters after varieties indicate s	izes availa	ble.

APPLEBLOSSOM, BCD; pink and white.

BLOOD RED, CD; large, deep red; early.

- CANDIDA, BCD; white.
- CARDINAL, (Cath. hyb.), CD; very deep red.
- CRIMSON BEAUTY, BCD; brilliant rose.
- **CRIMSON & GOLD,** BCD; velvety dark red with showy golden stamens.

CYNTHIA, CD; bicolored; soft rose becoming peach pink. (Miniature Cath. hyb.)

EARLY APPLEBLOSSOM, BCD; blend of light and deep pink.

ENCHANTRESS, BCD; shell pink. (Cath. hyb.)

FIRE, BCD; deep rose red. (Cath. hyb.)

FLAMINGO, BCD; brilliant red. (Cath. hyb.)

JULIET, CD; coral pink.

MANDARIN, CD; Mandarin red. (Cath. hyb.)

MARGARET ADAMS, CD; soft coral pink.

MT. EVEREST, BCD; white, flushed lavender rose.

PINK BEAUTY, BCD; rose pink. (Cath. Hyb.)

PINK LADY, BCD; clear pink.

ROSEMARY, CD; deep rose. (Cath. hyb.)

SNOW, BCD; large pure white.

STANFORD RED, BCD; tomato red.

Please note our customary advance order discount offer under "QUANTITIES" on inside back cover.

Deciduous Shrubs

Unless otherwise stated, all plants in this section will be dug "bare roots."
ACER japonicum aconitifolium (5) 10 100 FROLFAF MA952-53 SEASON An attractive bushy Japanese maple with deeply lobed leaves turning a vivid crimson in Autumn. 4 in. pot grafted
palmatum (5)JAPANESE MAPLEUniform price for all varieties below.4 in. pot grafted1.351.25Bonfire, new leaves open bright red.Cut Leaf PurpleRibbon Leaf Purple
palmatum (Seedlings) (5) gal
BLUEMIST A popular new variety which grows quickly and gives a profusion of powdery-blue flowers in sum- mer. 1 ¹ / ₂ to 2 ⁻ ft
dish purple flowers before leaves appear. gal
A rare large flowering form of the plant formerly known as Calycanthus praecox or Meratia praecox, so greatly esteemed for its very early intensely fra- grant yellow flowers. Blooms from December through March. 3 to 4 ft. 2 to 3 ft. 1.10 1.00 .90 .85
CHIONANTHUS retusus (5) CHINESE FRINGETREE
A rare and beautiful shrub from China, bear- ing fragrant white flowers. Thrives in a some- what moist sandy loam and in a sunny loca- tion.
gal. grafted

CORNUS florida (4) FLOWERING DOGWOOD	10 rate @	100 rate @
Large shrub; "flowers" in four larg like bracts. The dark green leaves t	ge white urn brig	e petal- ght red
in fall. gal.		.50
florida rubra (4) PINK FLOWERING DOGWOOD Scrate Dt abb 952 in 53. SEA gal.		1 .80
kousa (5) KOUSA DOGWOOD This variety makes a large shrub be better known in California. colored "flowers" are composed bracts which become heavily stain Socie D'oliage assame beaubful Au fall. Does not require acid soil. gal.	The cr of poi ed red.	ream nted with
DAUBENTONIA tripetti (8-9)		
"SCARLET WISTERIATREE" Bears brilliant orange red pea-shap great profusion. gal.		
FRANKLINIA alatamaha (5) (Gordonia alatamaha) FRANKLINIA		
Large shrub or small tree bearing Camellia-like fragrant single wh two or three inches in diameter. sumes rich autumn tints. Requires and acid soil. gal.	nite flo Foliage semi-sl	wers e as-
HAMAMELIS mollis (5) CHINESE WITCH-HAZEL		
Flowers deep golden yellow with re antly fragrant. gal. grafted		
LABURNUM Iolaburnum (5) LOW GOLDENCHAIN		

PAEONIA suffruticosa (5) TREE PEONY	10 rate	100 rate
· · -	@ D : C	@
We have been growing Tree I	Peonies f	or over
20 years, mainly by raising	seedling	s from
seed of the very finest variet	ties. Grad	ding is
based on the excellence of flow	wer, the t	op rat-
ing being XXXXV (equal to n	amed var	ieties).
Plants offered this season come	e in whit	e. vari-
ous shades of pink, rose, ro	se red,	orchid.
and purple.		,
Field grown 8 to 12 years, ball	ed.	
XXXXV grade	7.25	7.00
XXXX grade		6.50
XXXV grade		5.50
XXX grade		4.50
XXV grade		3.50
XX grade		2.50
Named Varieties		2.00
5 in. pot grafted	2.25	2.00

PHILADELPHUS

MOCKORANGE

Uniform prices for all varieties below.

В	3	to	4	ft	80	.75
				ft		.65
D	11/2	to	2	ft	60	.55
E	1	to	$1\frac{1}{2}$	ft	50	.45

Letters after varieties indicate sizes available.

Atlas (4), BDE; large, single, pure white.

Belle Etoile (5), BCDE; large single white, purple eye.

Favorite (5), E; large single white, cup shaped.

Innocence (5), BDE; single white, profuse.

Virginal (4), E; double white.

POTENTILLA Kath. Dykes (2) CINQUEFOIL
A top notch deciduous shrub of medium height and good habit bearing pure golden
flowers in profusion. gal

PTEROSTYRAX corymbosa (6)

LITTLE EPAULETTETREE

An attractive Asiatic shrub bearing small fragrant white flowers in long pendulous racemes.

PUNICA (7) POMEGRANATE	10 rate @	100 rate @
granatum Double Orange		
granatum Double Scarlet		
4 to 5 ft		.85
3 to 4 ft 2 to 3 ft		.75 .60
VIBURNUM carlesi (4)		
KOREANSPICE VIBURNUM	ith or	av. green
Slow growing, very popular shrub w foliage, turning brilliant red in fal flowers in clusters, deliciously fragran	ll. Lig t.	ght pink
2 to $2\frac{1}{2}$ ft		1.50
$1\frac{1}{2}$ to 2 ft 1 to $1\frac{1}{2}$ ft		1.25
gal. (heavy)		
carlotta (4-5?)		
A more vigorous growing form of V.	carles	i
gal.		.55
dilatatum (5)		
LINDEN VIBURNUM		
Medium sized shrub bearing large (4	to 6 in	n. wide)
clusters of white flowers followed by		
berries. gal.		50
Č.	55	.50
fragrans (5)		
FRAGRANT VIBURNUM Shrub of moderate size and slow g	rowth	hearing
clusters of pink, intensely fragrant flor		Dearing
gal.		.50
fragrans candidissimum (5)		
Flower clusters white and exquisitely f	ragrat	nt. Much
faster growing than V. fragrans.	_	
gal	55	.50
juddi (5) JUDD VIBURNUM Similar to V. carlesi but it is a stron more prolific bloomer and the flo	ger gr	ower, show
more pink than those of V. carlesi.		
gal. grafted	65	.60
macrocephalum sterile (6) CHINESE SNOWBALL		
Bears enormous balls of snow wi	nite fl	owers
up to nine inches diameter.	ince in	0 11 010
4 in. pot (grafted)1.	10	1.00

DECIDUOUS SHRUBS --- CLIMBERS

VIBURNUM (continued) wrighti (5)	10 rate @	100 rate @
WRIGHT VIBURNUM Berries large, very bright red and profusion.	borne in	utmost
gal.	55	.50

WEIGELA (5)

Eva Rathke, red. florse, crip on the 52 s53 SEA Newport Red, deep rose red, vigorous. rosea, pink.	SON	۷
gal.	.55	.50
Springtime, rose outside, flesh inside of 3 to 4 ft	.80	.75

WISTERIAS, Tree Form (see page 47).

XANTHOCERAS sorbifolium (5)

YELLOWHORN; HYACINTH SHRUB
A beautiful deciduous flowering shrub or
small tree. Leaves resemble those of Moun-
tain Ash. Flowers are funnel-shaped with five
white, crinkled petals, borne in erect panicles.
At base inside are five little bright yellow
horns, also a conspicuous blotch which soon
turns red. Flowers profusely in late spring.
gal
4 in. pot

Climbers

CAMPSIS grandiflora (7) CHINESE TRUMPETCREEPER

Better known as Bignonia chinensis or B. grandiflora. It is easily one of the handsomest deciduous climbers where it is sufficiently hardy. It is not rampant so not likely to get much more than 10 feet tall. For several weeks in summer it covers itself with great terminal sprays of large funnel-shaped yellowish flowers suffused at tips with orange red.

2	yr.	field	grafts,	bare	root'	1.20	1.10
1	yr.	field	grafts,	bare	root	.85	.80

CAMPSIS (continued)	10 rate	100 rate
Mme. Galen (5)	@	@
While the common Trumpet Vine	(Tecom	la radi-
cans) is practically a weed, its marri	age to C	. gran-
diflora resulted in this gorgeous hybr	rid whic	ch com-
bines the hardiness of the former w		
of the latter. It is a stronger grower	nan C.	grandi-
flora but much less rampant than T.		
flowers which also are borne in large	clusters	at end
of shoots are almost as large as those flora and much redder. It blooms al		grandi-
when in full bloom is a solid mass of		
2 yr. field grafts, bare root		
1 yr. field grafts, bare root		1.10
I yr. nett gratts, bare root	03	
DIOCLEA glycinoides (9)		
SCARLET CLUSTERPEA		
A slender evergreen vine bearing cl	lusters o	of inch
long intensely vivid red flowers through		
mer.		
4 in. pot	.50	.45
GELSEMIUM sempervirens (7) CAROLINA JASMINE		
Fragrant, yellow flowers in late win	nter and	l early
spring.		
gal	55	.50
HARDENBERGIA Hardy Violet (8)		
Seems to be much hardier than other I	Hardenb	ergias.
Flowers profusely, deep violet.		
gal	55	.50
LONICERA tellmanniana (5)		
TELLMANN HONEYSUCKLE		
An evergreen climber bearing huge le	and tab	d ant
den yellow flowers.	Jug-tube	-u goi-
*	50	.45
4 in. pot	50	.45
TRACHELOSPERMUM (Rhynchospe	rmum)	
asitaticum (7), primrose yellow.		
÷ *	55	.50
4 in. pot	35	.50
jasminoides, (8-9), fragrant white f	lowers.	
STAR JASMINE		
$1\frac{1}{2}$ to 2 ft. balled	2.00	1.75
gal		.55
		.55
Plagse note our sustances	dyana	
Please note our customary a order discount offer und		5
AFAR AISCAURT ATTAR UNA		

"QUANTITIES" on inside back cover.

Wisterias

For years Wisterias have been one of our most important items. Our collection is one of the most complete known. We have a large stock of grafted plants in both climbing and tree form.

Climbing form, grafted ¹⁰	100 rate				
Uniform prices for all varieties below.	@				
3 year	1.20				
2 year					
floribunda (4), JAPANESE WISTERIA, light p					
floribunda alba, WHITE JAPANESE WISTER	IA				
floribunda carnea, flesh pink.					
floribunda Geisha, blue.					
floribunda Issai, blue-purple.					
floribunda longissima, extra long light purp					
floribunda longissima alba, extra long white.					
floribunda rosea, pink.					
floribunda Royal Purple, violet purple.					
floribunda violacea plena, double violet.					
sinensis (5), CHINESE WISTERIA, blue.					
sinensis alba, White Chinese Wisteria,					
venusta alba, (5), WHITE SILKY WISTERIA.					
venusta violacea, SILKY WISTERIA, lavender p	urple.				

Tree Wisterias

Tree Wisterias develop into magnificent specimens and as such will carry probably a thousand or more beautiful flower clusters.

grafted

Y Specimens	5 6.50
Z Extra heavy grade	5 5.50
A Heavy grade	5 4.50
B Regular grade	5 3.50
Letters after varieties indicate sizes avai	lable

letters after varieties indicate sizes available.

tioribunda Issai, YZAB
floribunda longissima, YZAB
floribunda longissima alba, ZAB
floribunda rosea, YZAB
floribunda Royal Purple, ZAB
floribunda violacea plena, ZAB
sinensis, ZAB
venusta alba, AB

Tree Wisteria grading

stems are approx. $4\frac{1}{2}$ ft.

STEM CALIPER	HEAD
Specimens	about 4 ft. wide
Extra heavy grade $\frac{7}{8}$ to $1\frac{1}{4}$ in.	about 3 ft. wide
Heavy grade $\frac{5}{8}$ to $\frac{3}{4}$ in.	about $2\frac{1}{2}$ ft. wide
Regular grade $1/2$ to $5/8$ in.	about 2 ft. wide

Roses

We are members of ALL AMERICA ROSE SELEC-TIONS which gives us first access to the annual ALL AMERICA WINNERS.

We grow three types extensively. Bush and Climbing, Standard (Tree), and dormant or started eye plants for greenhouse forcing.

STANDARD (Tree) ROSES

Our **four-budded** Trees with well developed heads on strong 36 inch stems have made a hit throughout the country. Available are the latest varieties including the 1953 All America Rose Selections. See complete new Wholesale Rose List for 1952-1953.

BUSH and CLIMBING ROSES

Our Northern California grown roses ripen early so we can normally ship bush and climbing roses, thoroughly hardened, in early December, a great advantage to our customers in areas where Christmas planting is possible.

All America Winners for 1953 are

CHRYSLER IMPERIAL

MA PERKINS

Get your order in early for these; other fine patented varieties, and general collection roses. For complete list refer to new Wholesale Rose List for 1952-1953.

JUNE BUDDED (STARTED) GREENHOUSE ROSES

For delivery winter 1952 or spring 1953. We usually bud a greater quantity than contracts call for, but to be on the safe side orders should be in as soon as possible.

Please Note

All prices and other quotations not accepted to date are hereby cancelled.

Prices

Because of rapidly changing conditions we reserve the right to revise prices in this list if necessary, but we will advise all customers of any changes made before date of shipment.

All prices herein are strictly net, to the trade only and for goods at our nursery unless otherwise stated.

Quantities

In accordance with our long established custom and in order to stimulate advance sales, the hundred rates shown in this list will apply on all orders for 5 or more of one kind and size received up to November 1st 1952. After that date 25 or more plants of one kind and size will be supplied at 100 rate and 5 or more at 10 rate, but for less than 5 there will be a surcharge of 20 per cent. This plan avoids the bother of showing needless "each rates."

Pots. If pot grown stock is desired in the clay pots, a charge may be made for the pots at cost.

Terms. To buyers of known and established credit, 60 days net from date of invoice. Otherwise cash with order or 25 per cent with order, balance C. O. D.

Grading. Plants wider than tall are graded by width.

Packing. At cost as usual, including paper pots if used. Plants will be packed to secure the lowest possible classification consistent with the nature of the goods shipped.

Warranty. Seller gives no warranty, express or implied, as to the variety or productivity of any nursery stock he sells. Liability in all instances is limited to the purchase price. No liability is assumed by the seller for delay or failure to deliver caused by wars, strikes, fires, floods, droughts, embargoes or any other contingencies beyond seller's control. If the purchaser does not accept the goods on these terms they are to be returned.

Shipping. Our responsibility ceases when goods are delivered to transportation company in good order. They travel at buyers risk. Please state distinctly whether you wish goods shipped by freight, express or truck line. A moderate charge will be made for delivery by our trucks to areas over 50 miles distant from nursery.

Complaints. Must be made in writing within 10 days after buyer receives the goods.

IMPORTANT NOTICE FOR EASTERN NURSERYMEN

Out here everything east of the Rockies is "Eastern"!

During January and February we ship several heated refrigerator cars to eastern points. Where size of order justifies, we can nearly always arrange for carload service to destination or some nearby point for pickup or reshipment. The total transportation charges for each car will be prorated among all customers who have goods in it.

U. B. CLARKE & CO. P.O. Box 343 SAN JOSE 3, CALIF.

RETURN POSTAGE GUARANTEED

Librarian U. S. Dept. of Agriculture Washington 25, D. C.

> SEC. 34.66, P. L. & R. U. S. POSTAGE PAID SAN JOSE, CALIFORNIA PERMIT NO. 337